

Technical Data Sheet



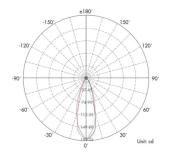
The Beam.M is a versatile and discreet lighting solution that is perfect for grazing and up-lighting requirements. It offers a generous output and compact size, making it ideal for use in residential environments, both indoors and outdoors.

The package comes with an installation sleeve, and the resin-filled cable entry and gland provide excellent protection against water ingress.

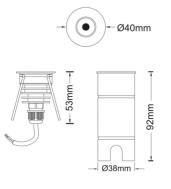
To ensure smooth dimming, we recommend using our range of PowerBank drivers.

Material	Anodised Aluminium & Stainless Steel 316	Beam Angle	15°/30°/45°
Lumen Output	130Lm	Cut Out	Ø 38mm
LED	OSRAM 1 pc XPE LED	Fire & Acoustic Rated	
Lifespan	>50,000 hours	IP Rating	67
CRI	>90	Working Temperature	
Input Voltage	DC	Binning	
Power	2.3W 3.4V 700mA	Colour Temperature	3000K
Power Factor	>0.98	Standard Finish	Stainless Steel

Light Distribution Curve

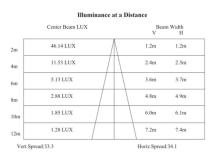


Dimensions



Lux Distribution Curve

Product Categories: Uplights / Exterior



LIGHTING OF LONDON Worlds End Studios, London, SW10 0RJ https://www.lightingoflondon.co, +(44) 020 7139 5129 @All Rights Reserved